
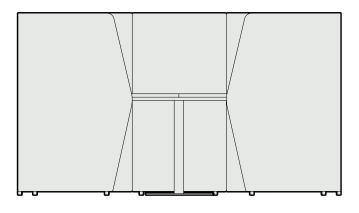
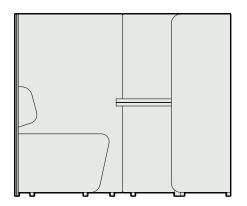
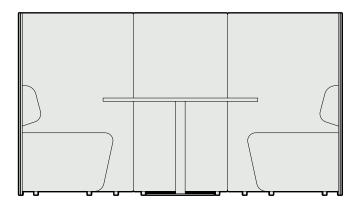
CCF RETREAT BOOTH











Energy in the seat.

Freestanding acoustic meeting booths with ergonomicallydesigned seating, power + AV integration and modular, reconfigurable screens.


Retreat's specially designed seat provides not only comfort but also a more dynamic active support which means it's constantly moving with you so you can sit comfortably for longer periods.




















Product Range

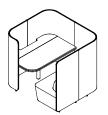




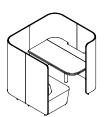


Retreat Booth 2 Person Booth Overview

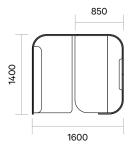
2 PERSON OPEN MEETING SHIFT SPLIT TABLE (STRAIGHT ENDS)

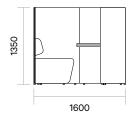


RB-SH-HB2-SS-L RB-SH-HB2-SS-L-P1 Left entry

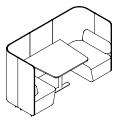


RB-SH-HB2-SS-R RB-SH-HB2-SS-R-P1 Right entry





2 PERSON OPEN MEETING (STRAIGHT ENDS)



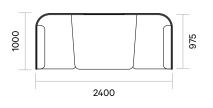
RB-2HB1-SS RB-2HB1-SS-P1 Without armrests 2 PERSON ENCLOSED MEETING (ENVELOPE ENDS)

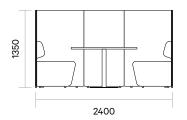


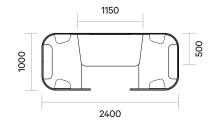
RB-2HB1-EE RB-2HB1-EE-P1 Without armrests

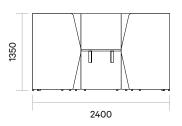


RB-2HB1-EE-AR RB-2HB1-EE-AR-P1 With armrests



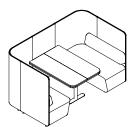






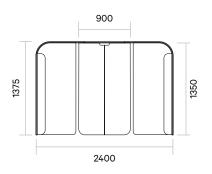
4 Person Open Booth Overview

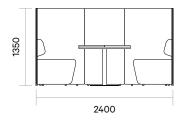
4 PERSON OPEN MEETING SHIFT SPLIT TABLE (STRAIGHT ENDS)



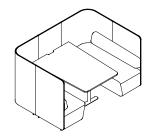
RB-SH-2HB2-SS RB-SH-2HB2-SS-P1

Without armrests

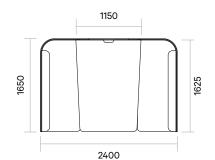


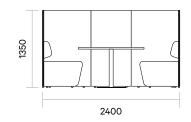


4 PERSON OPEN MEETING (STRAIGHT ENDS)



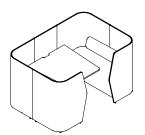
RB-2HB2-SS RB-2HB2-SS-P1 RB-2HB2-SS-P2 Without armrests





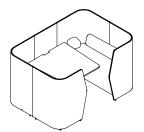
Retreat Booth 4 Person Closed Booth Overview

4 PERSON CLOSED MEETING (ENVELOPE ENDS)



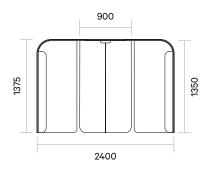
RB-2HB2-EE RB-2HB2-EE-P1 RB-2HB2-EE-P2

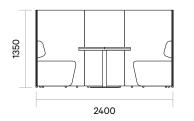
Without armrests



RB-2HB2-EE-AR RB-2HB2-EE-AR-P1 RB-2HB2-EE-AR-P2

With armrests

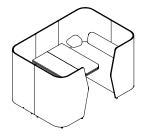




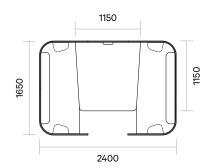
4 PERSON ENCLOSED MEETING SHIFT SPLIT TABLE (ENVELOPE ENDS)

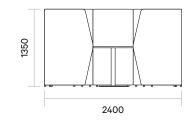


RB-SH-2HB2-EE RB-SH-2HB2-EE-P1 Without armrests



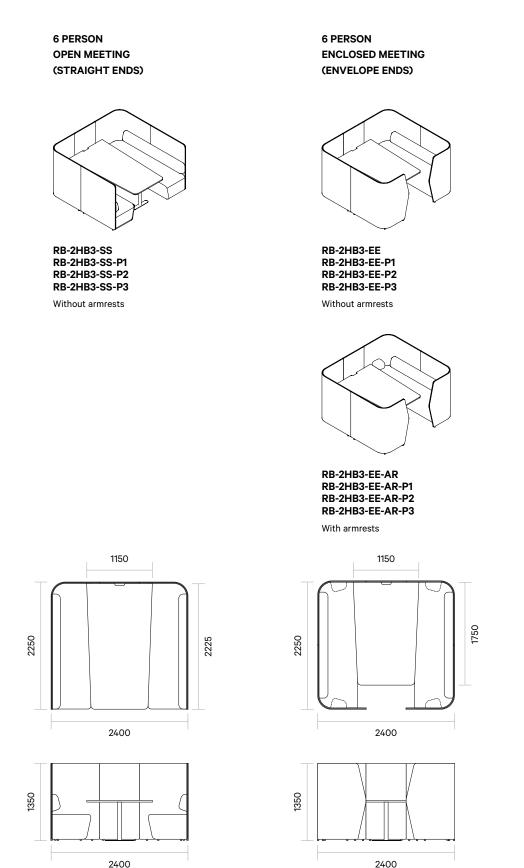
RB-SH-2HB2-EE-AR RB-SH-2HB2-EE-AR-P1 With armrests








Retreat Booth 6 Person Booth Overview







Power Options

Standard set up for booths



Scallop


Included in all versions of the below Booths: RB-SH-2HB-SS RB-SH-2HB-EE RB-2HB2-SS RB-2HB3-SS RB-2HB2-EE RB-2HB3-EE

Extra integrated power for booths



P1 – Echo Duo

Echo Duo can be one of the following: 1x Power outlet + USB A+C 1x Power outlet + Wireless charging 1x Power outlet + Grommet cover for pulling through cable



P2 - Connect Me 2 (only available on 4 or 6 person booths)


Includes 2 power outlets and up to 4x data points and AV/USB tiles if required.



P3 - Connect US (only available on 6 person booths)

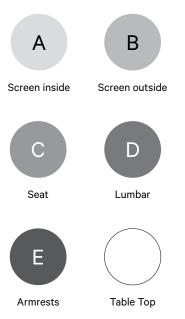
Includes 4 power outlets and data points or AV/USB tiles if required. An additional power outlets can be added if required.

Note: Booths can have up to a 43" TV mounted to the panel above the table top. A cable sleeve can be used to take the cables from behind TV to underneath the table. If cables are coming from the ceiling a cable snake can be used. Does not include any TV brackets.



Finish Options

FABRIC CONFIGURATIONS



POWDERCOAT OPTIONS

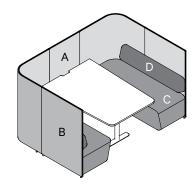


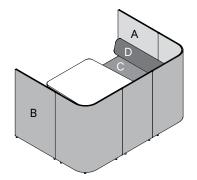
Other standard colour

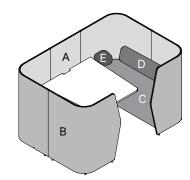
TABLE TOP OPTIONS

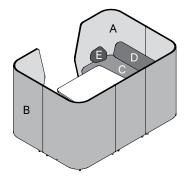
25mm table top with square edge


Low pressure laminate High pressure laminate Veneer Solid timber Plywood





















T +61 (3) 9818 5444 F +61 (3) 9818 6655 info@ecf.com.au

ecf.com.au f ecf.hfa @ecf_hfa

