

### WAFFLE PENDANT UPLIT

TYPE: LX-WPU-

#### **KEY FEATURES**

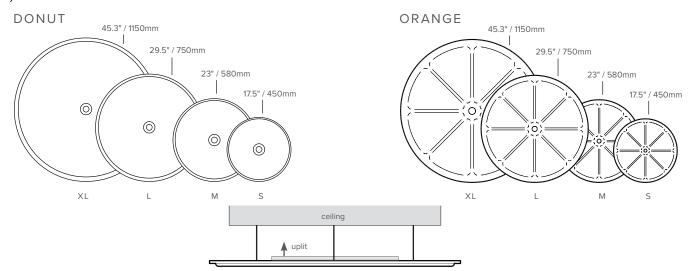
- A suspended acoustic baffle combined with a high-performance upwards wash dimmable LED light source (Indirect)
- Mix and match with Waffle Pendant Downlit and Waffle Acoustic Discs
- Highly effective noise absorption
- Available in 4 sizes, 2 patterns and 50 premium wool colors
- Height adjustable 9' / 3m suspension cables and Black woven power cable
- IES photometric files available
- L70 lifetime rating of 50,000 hours

#### OPTIONAL EXTRAS

Additional options available upon request:

- 0.1% dimming option
- Bluetooth controller (US & EU only)
- Tunable White output
- White canopy and power cord

## SIZE, OUTPUT AND PATTERN



	SMALL	MEDIUM	LARGE	EXTRA LARGE
Delivered Lumen Output	1833lm	1833lm	5133 lm	5133 lm
Wattage	22W	22W	58.9 W	58.9 W
Efficacy	83 lm/W	83 lm/W	87.2 lm/W	87.2 lm/W

### ORDER CODE

EXAMPLE: LX - WPU - L - 2R - D - I - 35 - UNV - RD

(Luxxbox Waffle Disc, large (dia 29.5 / 750mm), color 2R, donut pattern, indirect light, 3500K color temperature, Universal 110-277VAC / 0-10V dimming, remote driver)

LX - WPU				_							
PRODUCT CODE	SIZE		COLOR	PAT	TERN	COL	OR TEMP	REGIO	N / DIMMING	DRIVE	R TYPE
WPU	S M L XL	dia 17.5"/450mm dia 23"/580mm dia 29.5"/750mm dia 45.3"/1150mm	Use color codes as shown	O D	Orange Donut	30 35 40	3000K 3500K 4000K	UNV G*	0 - 10V - 1% dimming (120-277V) (North America only) 1% dimming DSI/DALI (220 - 240V)	CD RD	Canopy concealed driver (UNV/North America only) Remote driver (UNV or G)

\* Global (G) dimming type is available with Remote driver (RD) only

Luxxbox reserves the right to change the specification, material and colors at any time without notice. Standard warranty terms and conditions apply. All rights reserved © All dimensions and values on specification sheet are nominal. February 2024. LX-Waffle-Pendant-Uplit-Spec-Sheet.V2



LUXXBOX USA INC × (P)+1 (415) 871 0448 × USA@LUXXBOX.COM LUXXBOX PTY LTD × (P)+61 7 3257 2822 × INFO@LUXXBOX.COM WWW.LUXXBOX.COM













## **AVAILABLE COLORS**

Colors are subject to lead times and variations across batches





















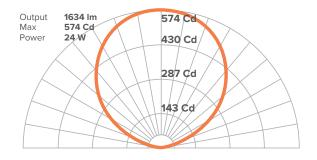
### **PHOTOMETRICS**

#### LIGHT SOURCE SPECIFICATIONS

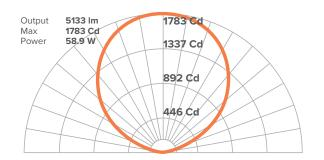
	SMALL	MEDIUM	LARGE	EXTRA LARGE		
	Indirect	Indirect	Indirect	Indirect		
Delivered Lumen Output	1634 lm	1634 lm	5133 lm	5133 lm		
Wattage	24 W	24 W	58.9 W	58.9 W		
Efficacy	68 lm/W	68 lm/W	87.2 lm/W	87.2 lm/W		
CRI	90+					
ССТ	3000, 3500, 4000 K					

### LUMINOUS INTENSITY DISTRIBUTION (INDIRECT)

#### SMALL / MEDIUM



#### LARGE / EXTRA LARGE



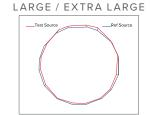
#### TM-30METRICS

Fidelity Index (Rf): Average similarity to the reference source for all colors Gamut Index (Rg): Average change in chroma for all colors

	SMALL / MEDIUM	LARGE / EXTRA LARGE
Rf (Fidelity Index)	90	90.7
Rg (Gamut Index)	100	98.8

#### COLOR VECTOR GRAPHIC

SMALL / MEDIUM























## MATERIAL SPECIFICATIONS

COLOR FASTNESS TO LIGHT:	ISO 105-B02-1994 Rating: 6-7
FIRE TEST:	AS 1530.3   ISO 9705: Group 1   GB8624 B1   BS EN 13501.1: Classification B-s1, d0
ENVIRONMENTAL:	PET achieves GreenTag Certification   GreenRate: Level A
THERMAL TRANSITION:	ASTM C518-2010. R- Value = 0.30 m <sup>2</sup> K/W
SOUND ABSORPTION:	AS ISO 354 – 2006   Noise reduction coefficient (NRC) = 0.7
VOC EMISSIONS:	ASTM D5116 Rate: < 0.02 mg/m²/hr (7 days)

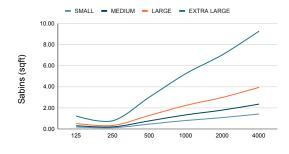
# PRODUCT ACOUSTIC PROPERTIES

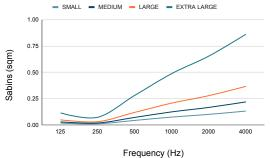
Testing and post analysis procedures were carried out in accordance with the references detailed below:

AS ISO 354-2006 (R2016)	Acoustics—Measurement of sound absorption in a reverberation room			
AS ISO 11654-2002	lating of sound absorption—Materials and systems			
ASTM C423-17	Standard Test Method for Sound Absorption and Sound Absorption Coefficients by the Reverberation Room Method			
ASTM E795-16	Standard Practices for Mounting Test Specimens During Sound Absorption Tests			
ISO 20189	Screens, furniture and single objects intended for interior use. Rating of sound absorption and sound reduction of elements based on laboratory measurements.			

IMPERIAL SABINS	SMALL	MEDIUM	LARGE	EXTRA LARGE	
Frequency (Hz)	SWALL	WEDIOW	LARGE	EXTRA LARGE	
125	0.19	0.31	0.52	1.23	
250	0.12	0.20	0.33	0.78	
500	0.46	0.77	1.28	3.02	
1000	0.80	1.34	2.23	5.25	
2000	1.08	1.79	2.99	7.04	
4000	1.42	2.36	3.94	9.28	

METRIC SABINS	SMALL	MEDIUM	LARGE	EXTRA LARGE	
Frequency (Hz)	SWALL	MEDIOW	LARGE	EXTRA LARGE	
125	0.02	0.03	0.05	0.11	
250	0.01	0.02	0.03	0.07	
500	0.04	0.07	0.12	0.28	
1000	0.07	0.12	0.21	0.49	
2000	0.10	0.17	0.28	0.65	
4000	0.13	0.22	0.37	0.86	





The Sabin data shown above is in accordance with the latest International Standards for the rating of sound absorption and reduction. This is different from the classic methodology, which includes the calculation of the Noise Reduction Coeficient (NRC), the Sound Absorption Average (SAA), the Weighted Sound Absoption Coefficient (aw) and the Sound Absorption Class (SAC). However, to make it easier to compare against other products, we are including that information on the table on the right, which was calculated using the Largest Single Face method. Fully detailed test reports are available upon request.

NRC	0.75
SAA	0.76
aw	0.65 (H))
SAC	С

Luxxbox reserves the right to change the specification, material and colors at any time without notice. Standard warranty terms and conditions apply. All rights reserved © All dimensions and values on specification sheet are nominal. February 2024. LX-Waffle-Pendant-Uplit-Spec-Sheet.V2



LUXXBOX USA INC × (P)+1 (415) 871 0448 × USA@LUXXBOX.COM LUXXBOX PTY LTD × (P)+61 7 3257 2822 × INFO@LUXXBOX.COM WWW.LUXXBOX.COM















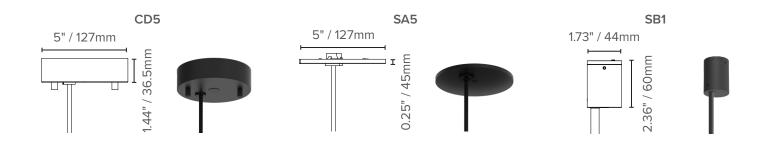
## DRIVER INFORMATION

REGION/DIMMING	SIZE	WATTAGE (W)	MAX VOLTAGE (V)	COMPLIANCE	
UNIVERSAL (UNV) 0-10V - 1% dimming	SMALL / MEDIUM	22W	10-55VDC		
110 - 277VAC (North America only)	LARGE / EXTRA LARGE	48W	10-55VDC	LISTED	
GLOBAL (G) 0-10V - 1% dimming 220 - 240VAC DSI DALI	SMALL / MEDIUM	22W	20-46VDC	& ( E DALL	
	LARGE / EXTRA LARGE	48W	20-40VDC	SELV ROHS	

### CANOPY INFORMATION

Please note power cord and canopy will always be supplied in black unless specified otherwise.

	UNV (NORT	G (GLOBAL)	
SIZE	CD	RD	
WPU-S/M/L/XL	CD5	SA5	SB1

















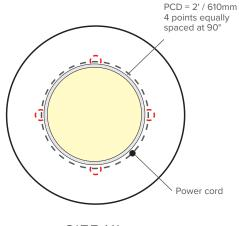






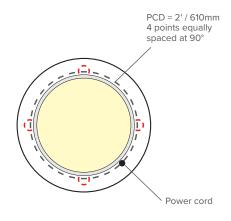
### SUSPENSION POINTS

(All suspensed Discs supplied with 9' / 3m of height adjustable suspension cables)



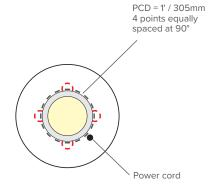
SIZE XL

45.3" / 1150mm



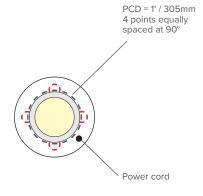
SIZE L

29.5" / 750mm



SIZE M

23" / 580mm



SIZE S

17.5" / 450mm













