



KEY FEATURES

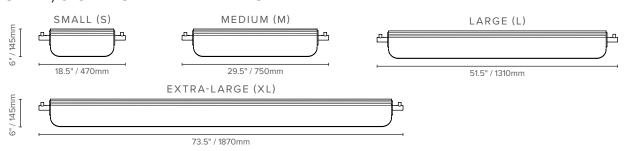
- Highly effective noise absorption
- Perfect fit for corridors, hallways or above
- 4 lengths and a wide range of colors
- Mix and match shade colors and end cap finishes
- High performance dimmable LED light source - UGR<19
- Height adjustable 9' / 3m suspension cables and Black woven power cable
- IES photometric files available
- L70 lifetime rating of 50,000 hours

OPTIONAL EXTRAS

Additional options available upon request:

- POE
- Bluetooth controller (US & EU only)
- Tunable White output
- White canopy and power cord

SIZE, OUTPUT AND WEIGHT



| | SMALL | | | | MEDIUM | | LARGE EXTRA LARG | | | CTRA LARGE | | |
|---------------|---------------------|----------------|----------|---------------------|---------|----------------|---------------------|------------------|----------|---------------------|---------|------------------|
| | Delivered Lumens | Wattage | Efficacy | Delivered Lumens | Wattage | Efficacy | Delivered Lumens | Wattage | Efficacy | Delivered Lumens | Wattage | Efficacy Im/W |
| Direct Output | 683lm | 8.9W | 77 lm/W | 1245lm | 16.3W | 76 lm/W | 2370lm | 31W | 76 lm/W | 3495lm | 45.6W | 77 lm/W |
| Weight | 1: | 3.2 lbs / 6 Kg | | 17.6 lbs / 8 Kg | | 22 lbs / 10 Kg | | 30.9 lbs / 14 Kg | | | | |

ORDER CODE

EXAMPLE: LX - DA - L - DB - SL - 40 - UNV - RD

(Luxxbox Dasch, Large (52" / 1310mm), Dark Blue shade, Silver Anodized end caps, 4000K, Universal 110-277V / 0-10V dimming, Remote driver)

| LX - DA | | | | | | | | | | |
|-----------------|-------------------|--|--------------------------|--------------------------|----------------|-------------------------|------------------|---|-------------|--|
| PRODUCT CODE | SIZE | | SHADE COLOR | END CAP FINISH | COLOR TEMP | | REGION / DIMMING | | DRIVER TYPE | |
| DA | S M L XL | 18.5" / 470mm 29.5" / 750mm 52" / 1310mm 73.5" / 1870mm | Use color codes as shown | Use color codes as shown | 30 35 40 | 3000K 3500K 4000K | UNV G | Universal 110-277VAC / 0 - 10V 10% dimming (North America only) Global 220 - 240V 1% dimming DSI / DALI* | CD | Canopy concealed driver (UNV/North America only) Remote driver (UNV or G) |

^{*} Global (G) dimming type is available with Remote driver (RD) only

AVAILABLE COLORS

Colors are subject to lead times and variations across batches



Luxxbox reserves the right to change the specification, material and colors at any time without notice. Standard warranty terms and conditions apply. All rights reserved

All dimensions and values on specification. sheet are nominal. Color and pattern are for illustrative purposes only. Variation in pattern and alignment may occur from product to product. October 2023. LX-Dasch-HO-Spec Sheet v6.01















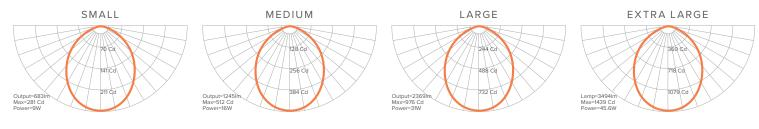


TYPE:

PHOTOMETRICS

| | SMALL (18.5" / 470mm) | MEDIUM (29.5" / 750mm) | LARGE (52" / 1310mm) | EXTRA LARGE (74" / 1870mm) | | | |
|------------------------|-----------------------|------------------------|----------------------|----------------------------|--|--|--|
| Delivered Lumen Output | 683lm | 1245lm | 2370lm | 3495lm | | | |
| Wattage | 8.9W | 16.36W | 31W | 45.6W | | | |
| Efficacy | 77 Im/W | | | | | | |
| CRI | 90+ | | | | | | |
| ССТ | 3000, 3500, 4000 K | | | | | | |
| UGR | <19 | | | | | | |

LUMINOUS INTENSITY DISTRIBUTION



DRIVER INFORMATION

| | | | 10% DIMMING (120-277V) | | | |
|--------------------------|--------|--------|-------------------------------|---------------------------------------|--|--|
| Size Output Watts Output | | | | Compliance | | |
| SMALL | Direct | 8.9W | | | | |
| MEDIUM | Direct | 16.36W | 40.267/DC | CE SELV Class 2 | | |
| LARGE | Direct | 31W | 18-36VDC | CE Class 2 | | |
| EXTRA LARGE | Direct | 45.6W | | | | |
| | | | 1% DIMMING (DALI) (220-240V)) | | | |
| Size | Output | Watts | Output | Compliance | | |
| SMALL | Direct | 8.9W | | CE & LANGE SELV | | |
| MEDIUM | Direct | 16.36W | 10.55)/D0 | C C C C C C C C C C C C C C C C C C C | | |
| LARGE | Direct | 31W | 10-55VDC | DALL AV ROHS | | |

CANOPY INFORMATION

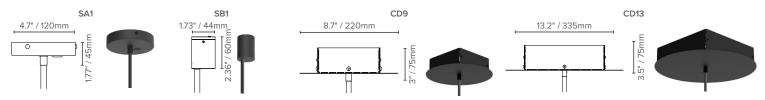
EXTRA LARGE

Please note power cable and canopy will always be supplied in black unless specified otherwise.

45.6W

Direct

| | | UNIVERSAL (NO | GLOBAL | |
|---------|-------|---------------|--------|-----|
| PRODUCT | SIZE | RD | CD | RD |
| LVDA | S/M/L | SA1 | CD9 | SB1 |
| LX-DA | XL | SA1 | CD13 | SB1 |



Luxxbox reserves the right to change the specification, material and colors at any time without notice. Standard warranty terms and conditions apply. All rights reserved © All dimensions and values on specification sheet are nominal. Color and pattern are for illustrative purposes only. Variation in pattern and alignment may occur from product to product. October 2023. LX-Dasch-HO-Spec Sheet v6.01













RoHS



TYPE:

MATERIAL SPECIFICATIONS

| COLOR FASTNESS TO LIGHT: | ISO 105-B02-1994 Rating: 6-7 |
|--|--|
| FIRE TEST: AS 1530.3 / ISO 9705: Group 1 / GB8624 B1 / ASTM E-84-14 (Class A, FSI:20 - SDI:450) / BS EN13501-1:2007+A1:2009 (B-s1, d0) | |
| ENVIRONMENTAL: PET achieves GreenTag Certification / GreenRate: Level A | |
| THERMAL TRANSITION: | ASTM C518-2010. R- Value = 0.30 m ² K/W |
| SOUND ABSORPTION: AS ISO 354 – 2006 / Noise reduction coefficient (NRC) = 0.85 | |
| VOC EMISSIONS: ASTM D5116 Rate: < 0.01 mg/m²/hr (7 days) | |

Please note some of these certificates will apply to specific colors.

PRODUCT ACOUSTIC PROPERTIES

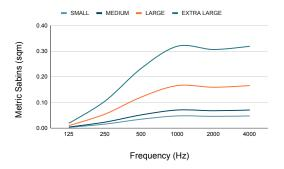
Testing and post analysis procedures were carried out in accordance with the references detailed below:

| AS ISO 354-2006 (R2016) | Acoustics—Measurement of sound absorption in a reverberation room | | |
|--|--|--|--|
| AS ISO 11654—2002 Rating of sound absorption—Materials and systems | | | |
| ASTM C423-17 | Standard Test Method for Sound Absorption and Sound Absorption Coefficients by the Reverberation Room Method | | |
| ASTM E795-16 | Standard Practices for Mounting Test Specimens During Sound Absorption Tests | | |
| ISO 20189 | Screens, furniture and single objects intended for interior use – Rating of sound absorption and sound reduction of elements based on laboratory measurements. | | |

| SN | Frequency (Hz) | Sound Absorption Coefficient | SMALL (S) | MEDIUM (M) | LARGE (L) | EXTRA-LARGE (L) |
|-----|-------------------|---------------------------------|--------------|---------------|--------------|-----------------|
| B | 125 | 0.06 | 0.03 | 0.05 | 0.11 | 0.21 |
| SA | 250 | 0.33 | 0.17 | 0.25 | 0.59 | 1.13 |
| IAL | 500 | 0.73 | 0.37 | 0.55 | 1.30 | 2.51 |
| PER | 1000 | 1 | 0.51 | 0.76 | 1.78 | 3.43 |
| Σ | 2000 | 0.96 | 0.49 | 0.73 | 1.71 | 3.29 |
| | 4000 | 1 | 0.51 | 0.76 | 1.78 | 3.43 |

| | | - SMALL | - MEDIL | JM - LARGE | EXTR | RA LARGE | |
|------------------------|------|---------|---------|------------|---------|----------|------|
| | 4.00 | | | | | | |
| (sqft) | 3.00 | | | | | | |
| Imperial Sabins (sqft) | 2.00 | | | | | | |
| nperial | 1.00 | | | | | | |
| 드 | 0.00 | | | | | | |
| | | 125 | 250 | 500 | 1000 | 2000 | 4000 |
| | | | | Frequenc | cv (Hz) | | |

| Frequency (Hz) | Sound Absorption Coefficient | SMALL (S) | MEDIUM (M) | LARGE (L) | EXTRA-LARGE (L) |
|-------------------|---------------------------------|--------------|---------------|--------------|--------------------|
| 125 | 0.06 | 0.00 | 0.00 | 0.01 | 0.02 |
| 250 | 0.33 | 0.02 | 0.02 | 0.05 | 0.11 |
| 500 | 0.73 | 0.03 | 0.05 | 0.12 | 0.23 |
| 1000 | 1 | 0.05 | 0.07 | 0.17 | 0.32 |
| 2000 | 0.96 | 0.05 | 0.07 | 0.16 | 0.31 |
| 4000 | 1 | 0.05 | 0.07 | 0.17 | 0.32 |



The Sabin data shown above is in accordance with the latest International Standards for the rating of sound absorption and reduction. This is different from the classic methodology, which includes the calculation of the Noise Reduction Coeficient (NRC), the Sound Absorption Average (SAA), the Weighted Sound Absoption Coefficient (aw) and the Sound Absorption Class (SAC). However, to make it easier to compare against other products, we are including that information on the table on the right, which was calculated using the Horizontal Floor Area method. Fully detailed test reports are available upon request.

| NRC | 0.75 |
|-----|----------|
| SAA | 0.75 |
| αw | 0.6 (MH) |

Luxxbox reserves the right to change the specification, material and colors at any time without notice. Standard warranty terms and conditions apply. All rights reserved

All dimensions and values on specification. sheet are nominal. Color and pattern are for illustrative purposes only. Variation in pattern and alignment may occur from product to product. October 2023. LX-Dasch-HO-Spec Sheet v6.01



METRIC SABINS

LUXXBOX USA INC × (P)+1 (415) 871 0448 × USA@LUXXBOX.COM LUXXBOX PTY LTD × (P)+61 7 3257 2822 × INFO@LUXXBOX.COM WWW.LUXXBOX.COM











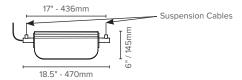


TYPE:

PRODUCT DIMENSIONS

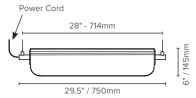
SIDE VIEWS **END VIEW**

SMALL

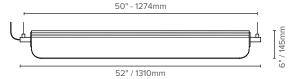




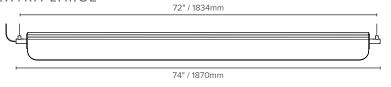
MEDIUM



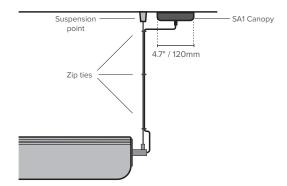
LARGE



EXTRA-LARGE



Recommended Installation



EXAMPLE: SUSPENSION - POWER

On the side views above you can see the power cable will always exit the pendant through the side of the pendant, very close to the suspension cable.

Canopies are not supplied with suspension points, so our recommended method of installation is shown on the diagram on the right.

You will find more detailed information about the canopy on page 3 or refer to the Installation Instructions at www.luxxbox.com.

Luxxbox reserves the right to change the specification, material and colors at any time without notice. Standard warranty terms and conditions apply. All rights reserved © All dimensions and values on specification sheet are nominal. Color and pattern are for illustrative purposes only. Variation in pattern and alignment may occur from product to product. October 2023. LX-Dasch-HO-Spec Sheet v6.01



LUXXBOX USA INC × (P)+1 (415) 871 0448 × USA@LUXXBOX.COM LUXXBOX PTY LTD × (P)+61 7 3257 2822 × INFO@LUXXBOX.COM WWW.LUXXBOX.COM









