HFA SYMMETRY BEDSIDE



SYMMETRY BEDSIDE

The Symmetry range is manufactured in a combination of solid Victorian Ash hardwood and Victorian Ash veneers. The main design feature of the symmetry range is its straight legs giving it a sturdy yet modern appeal. The bedside tables are manufactured to the specifications required within any project and laminate tops can be provided as an option to solid timber for harder wearing surfaces. The bedside tables can be made with numerous drawer & door combinations including lockable drawers.



DIMENSIONS

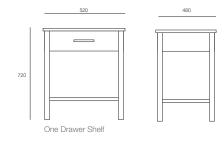
| Height | Width | Depth |
|---------|---------|---------|
| Various | Various | Various |

SPECIFICATIONS

Australian made 5 year warranty Non standard sizes and styles available on request Option lockable castors With or without locks or Multilocks Staining finishes available

OPTIONS

One Drawer Shelf Two Drawer **Open Cavity** Three Drawer Locks or Multilocks Castors and Glides



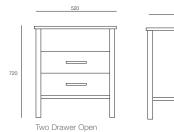
Lead Time

TECHNICAL DRAWINGS

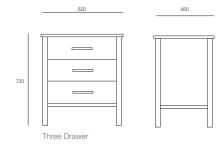
GENERAL

Australia 4 weeks

Origin



Cavity



PRODUCT OPTIONS





1F Marine Parade Abbotsford, Victoria 3067 Australia

T +61 (3) 9818 8400 F +61 (3) 9818 6655 info@hfa.com.au

ecf.com.au (f) ecf.hfa 💿 @ecf_hfa

